UNIVERSITY OF CAMBRIDGE INTERNATIONAL EXAMINATIONS

GCE Advanced Subsidiary Level and GCE Advanced Level

MARK SCHEME for the October/November 2007 question paper

9701 CHEMISTRY

9701/02

Paper 2 (Theory 1), maximum raw mark 60

This mark scheme is published as an aid to teachers and candidates, to indicate the requirements of the examination. It shows the basis on which Examiners were instructed to award marks. It does not indicate the details of the discussions that took place at an Examiners' meeting before marking began.

All Examiners are instructed that alternative correct answers and unexpected approaches in candidates' scripts must be given marks that fairly reflect the relevant knowledge and skills demonstrated.

Mark schemes must be read in conjunction with the question papers and the report on the examination.

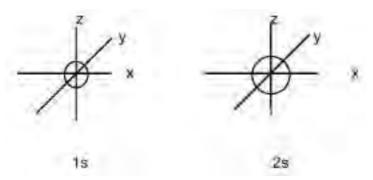
• CIE will not enter into discussions or correspondence in connection with these mark schemes.

CIE is publishing the mark schemes for the October/November 2007 question papers for most IGCSE, GCE Advanced Level and Advanced Subsidiary Level syllabuses and some Ordinary Level syllabuses.



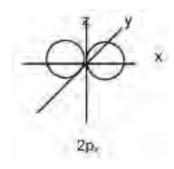
Page 2	Mark Scheme	Syllabus	Paper
	GCE A/AS LEVEL – October/November 2007	9701	02

1 (a)



spherical (1)

larger spherical (1)



double lobes along the x-axis (1)

[3]

(b) (i) attraction between bonding electrons and nuclei

(1)

attraction is electrostatic

(1)

- (ii) H_2 s-s **overlap** clearly shown
 - must not be normal dot/cross diagram

(1)

- HCl s-p **overlap** clearly shown
 - overlap must involve s and p orbitals

(1) [4]

(c) (i) bonding electrons are unequally shared or

the molecule has a dipole/ δ + and δ - ends to molecule

(1)

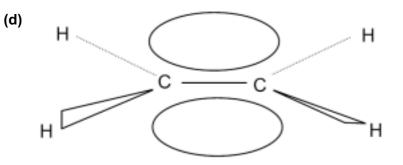
(ii) the H and Cl atoms have different electronegativities

or chlorine is more electronegative than hydrogen

(1)

[2]

Page 3	Mark Scheme	Syllabus	Paper
	GCE A/AS LEVEL – October/November 2007	9701	02



allow two 'sausages' above and below the C-C axis

or two p orbitals overlapping sideways to form one (localised) π bond over two carbon atoms

(1) [1]

(3)

(e)
$$\Delta H_f^e = 2(-393.7) + 2(-285.9) - (-1411)$$

penalise errors: no 2 for -393.7 no 2 for -285.9

wrong sign for –(–1411)

[3]

[Total: 13]

2 (a) $P_4(s) + 10Cl_2(g) \rightarrow 4PCl_5(s)$

or
$$2P(s) + 5Cl_2(g) \rightarrow 2PCl_5(s)$$

equation (1)

state symbols (1) [2]

(b) (i) giant ionic lattice (may be in diag.)

strong ionic bonds (1)

(ii) simple molecular or discrete molecules

(may be shown in a diagram) (1)

with weak intermolecular forces or

weak van der Waals' forces

between them (1) [4]

(c) $SiCl_4 + 2H_2O \rightarrow SiO_2 + 4HCl$

or
$$SiCl_4 + 4H_2O \rightarrow Si(OH)_4 + 4HCl$$

or
$$SiCl_4 + 4H_2O \rightarrow SiO_2.2H_2O + 4HCl$$
 (1)

www.dynamicpapers.com
Syllabus Paper
2007 9701 02

	(d)	Na(C <i>l</i> pH is 7	allow neutral	(1)	
		PC	$\mathit{l}_{\scriptscriptstyle{5}}$ pH is betv	ween 1 and 4		
		do ı	n ot allow a	acidic	(1)	[2]
	(e)	(i)	460 K	$A\mathit{l}_2C\mathit{l}_6$	(1)	
			1150 K	$AICI_3$	(1)	
		(ii)	correct do	ot-and-cross diagram for A <i>l</i> C <i>l</i> ₃	(1)	
	(iii)	correct dis	splayed structure for Al ₂ Cl ₆	(1)	
			two correc	ct co-ordinate bonds	(1)	
			CI	CI AI		
			CI	CI CI	[Total	[5]
			CI	CI CI	[Total	
3	(a)	P_4	CI	CI CI	[Tota (1)	
3		P ₄	CI	CI CI		
3			CI	CI CI	(1)	
3		S ₈ C <i>l</i> ₂		cı cı cı	(1) (1)	l: 14]
3		S ₈ C <i>l</i> ₂	highest S ₈	cı c	(1) (1)	l: 14]
3	(b)	S ₈ C <i>l</i> ₂	highest S ₈	P C <i>l</i> or names	(1) (1) (1)	l: 14]
3	(b)	S ₈ C l ₂ (i)	highest S_8 allow S from S_8 to	P C <i>l</i> or names	(1) (1) (1)	l: 14]

Mark Scheme
GCE A/AS LEVEL – October/November 2007

Page 4

Page 5	Mark Scheme	Syllabus	Paper
	GCE A/AS LEVEL – October/November 2007	9701	02

(c) (i)
$$S_2Cl_2 = (2 \times 32.1) + (2 \times 35.5) = 135.2$$

$$n(S_2Cl_2) = \frac{2.7}{135.2} = 0.0199 = 0.02$$
 (1)

0.02 mol
$$S_2Cl_2 \rightarrow \frac{0.96}{32.1}$$
 = 0.03 mol S

1.0 mol S₂C
$$l_2 \rightarrow \frac{0.03 \times 1.0}{0.02}$$
 = 1.5 mol S (1)

(iii)
$$2S_2Cl_2 + 3H_2O \rightarrow 3S + H_2SO_3 + 4HCl$$

(d) oxidation product is
$$H_2SO_3$$
 (1)

[Total: 12]

H atoms must be shown.

(c)
$$CH_3CH(OH)CH_2CH_2CH_3$$
 (1)

$$CH3CH2CH(OH)CH2CH3 (1) [2]$$

(1)

[2]

Page 6	Mark Scheme	Syllabus	Paper
	GCE A/AS LEVEL – October/November 2007	9701	02

(d)		CH _a	correct compound	(1)	
	Н	CHICHICHI	correct mirror object/mirror image relationship in 3D	(1)	[2]
(e)	1	e.g. cyclopenta	ne structure		
	allo	w methylcyclobutane or dime	ethylcyclopropane	(1)	[1]
(f)	e.g.				
	-C H	H, C ₂ H, CH, C ₂ H, C-C-C-C- H H H repeat units must be shown			
			C₂H₅ may differ from those shown above	(1)	[1]
			C₂H₅ may differ from those shown above		[1] tal: 9]
(a)	rela		$\mathrm{C_2H_5}$ may differ from those shown above allow $\mathrm{MnO_4^-/H^+}$		
	rela	tive positions of –CH₃ and –0		[То	
	rela	tive positions of $-CH_3$ and $-C$ $Cr_2O_7^{2-}/H^+$	allow MnO ₄ ⁻ /H ⁺	[То	
	rela (i) (ii)	tive positions of $-CH_3$ and $-C$ $Cr_2O_7^{2-}/H^+$ from orange to	allow MnO₄⁻/H⁺ or purple to colourless	[To (1)	tal: 9]
	rela (i) (ii)	tive positions of $-CH_3$ and $-CC_2O_7^{2-}/H^+$ from orange to green or green/blue	allow MnO ₄ ⁻ /H ⁺ or purple to colourless n of –CH ₂ OH	[To (1)	tal: 9]
(b)	rela (i) (ii)	tive positions of –CH ₃ and –CCCr ₂ O ₇ ^{2–} /H ⁺ from orange to green or green/blue to ensure complete oxidation	allow MnO ₄ ⁻ /H ⁺ or purple to colourless n of –CH ₂ OH	(1) (1)	tal: 9]

5

(ii) nucleophilic substitution or hydrolysis

[Total: 12]

Page 7	Mark Scheme	Syllabus	Paper
	GCE A/AS LEVEL – October/November 2007	9701	02

(d) step I

red P + I_2 or HI(aq) or KBr/conc H ₃ PO ₄ or PI ₃	(1)	
heat but room temperature for PI ₃	(1)	
step II		
KCN in aqueous ethanol	(1)	
in aqueous ethanol, heat under reflux	(1)	
allow aqueous ethanol in either place		
step III		
aqueous mineral acid (not nitric acid)		
or NaOH(aq) then aqueous mineral acid	(1)	
heat	(1)	[6]