	(ampridda	Cambridge International Examinations Cambridge International General Certificate of Secondary Education						
	CANDIDATE NAME							
	CENTRE NUMBER			CANDIDATE NUMBER				
б М	MATHEMATICS	S			0580/42			
28517	Paper 4 (Extend	ded)		0	ctober/November 2017			
+					2 hours 30 minutes			
0	Candidates ans							
7 υ	Additional Mate	erials:	Electronic calculator Tracing paper (optional)	Geometrical instrume	ents			

READ THESE INSTRUCTIONS FIRST

Write your Centre number, candidate number and name on all the work you hand in.

Write in dark blue or black pen.

You may use an HB pencil for any diagrams or graphs.

Do not use staples, paper clips, glue or correction fluid.

DO NOT WRITE IN ANY BARCODES.

Answer all questions.

If working is needed for any question it must be shown below that question.

Electronic calculators should be used.

If the degree of accuracy is not specified in the question, and if the answer is not exact, give the answer to three significant figures. Give answers in degrees to one decimal place.

For π , use either your calculator value or 3.142.

At the end of the examination, fasten all your work securely together.

The number of marks is given in brackets [] at the end of each question or part question. The total of the marks for this paper is 130.

This document consists of 20 printed pages.

1	(a)	Alex	has	\$20	and	Bobbie	has	\$25.
---	-----	------	-----	------	-----	--------	-----	-------

(i) Write down the ratio Alex's money : Bobbie's money in its simplest form.

......[1]

(ii) Alex and Bobbie each spend $\frac{1}{5}$ of their money. Find the ratio Alex's remaining money : Bobbie's remaining money in its simplest form.

(iii) Alex and Bobbie then each spend \$4.

Find the new ratio Alex's remaining money : Bobbie's remaining money in its simplest form.

(b) (i) The population of a town in the year 1990 was 15600. The population is now 11420.

Calculate the percentage decrease in the population.

.....%[3]

(ii) The population of 15 600 was 2.5% less than the population in the year 1980.

Calculate the population in the year 1980.

.....[3]

(c) Chris invests \$200 at a rate of x% per year simple interest. At the end of 15 years the total interest received is \$48.

Find the value of *x*.

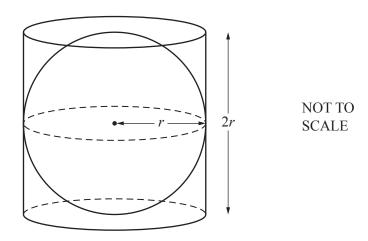
x =[2]

(d) Dani invests \$200 at a rate of y% per year compound interest. At the end of 10 years the value of her investment is \$256.

Calculate the value of *y*, correct to 1 decimal place.

y =[3]

2 (a)

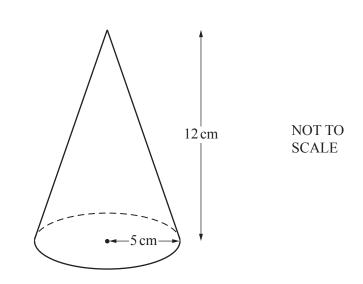


A sphere of radius r is inside a closed cylinder of radius r and height 2r.

[The volume, V, of a sphere with radius r is $V = \frac{4}{3}\pi r^3$.]

(i) When r = 8 cm, calculate the volume inside the cylinder which is **not** occupied by the sphere.

(ii) Find r when the volume inside the cylinder **not** occupied by the sphere is 36 cm^3 .



The diagram shows a solid cone with radius 5 cm and perpendicular height 12 cm.

(i) The total surface area is painted at a cost of 0.015 per cm².

Calculate the cost of painting the cone.

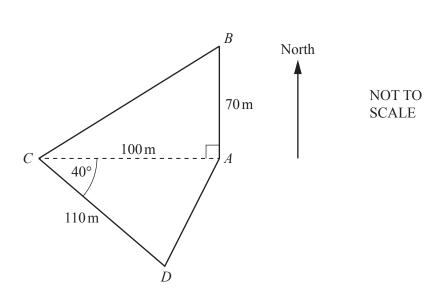
[The curved surface area, A, of a cone with radius r and slant height l is $A = \pi r l$.]

\$[4]

(ii) The cone is made of metal and is melted down and made into smaller solid cones with radius 1.25 cm and perpendicular height 3 cm.

Calculate the number of smaller cones that can be made.

.....[3]



The diagram shows a field *ABCD*.

(a) Calculate the area of the field *ABCD*.

.....m²[3]

(b) Calculate the perimeter of the field *ABCD*.

.....m [5]

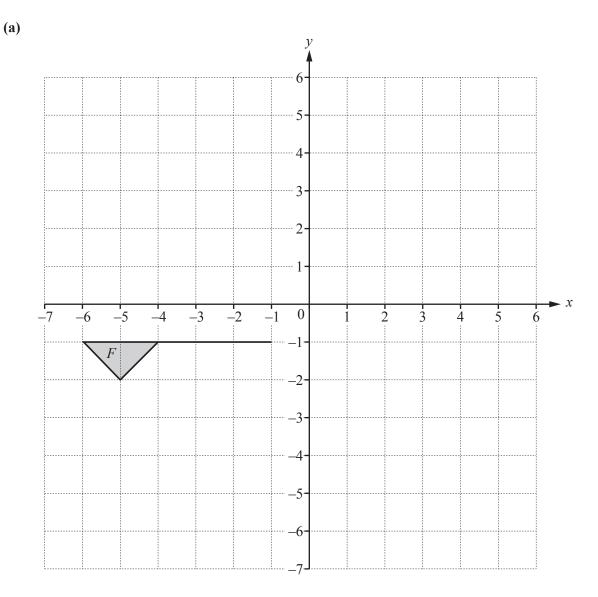
(c) Calculate the shortest distance from *A* to *CD*.

......m [2]

(d) B is due north of A.

Find the bearing of *C* from *B*.

.....[3]

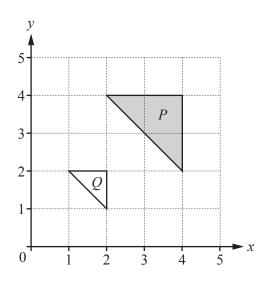


Draw the image of

(i)	flag F after translation by the vector	$\binom{6}{-2}$,		[2]
-----	--	-------------------	--	-----

- (ii) flag F after rotation through 180° about (-2, 0), [2]
- (iii) flag *F* after reflection in the line y = x. [2]





(i) Describe fully the single transformation that maps triangle *P* onto triangle *Q*.

.....[3]

(ii) Find the matrix that represents this transformation.

[2]

(c) The point A is translated to the point B by the vector $\begin{pmatrix} 4u \\ 3u \end{pmatrix}$.

 $|\overrightarrow{AB}| = 12.5$

Find *u*.

[2]

[4]

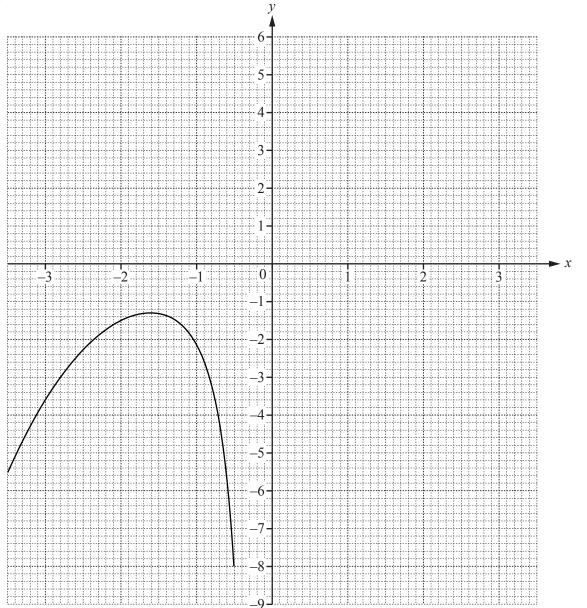
5

$$y = \frac{x^3}{8} - \frac{2}{x^2}, x \neq 0$$

(a) Complete the table of values.

x	0.5	1	1.5	2	2.5	3	3.5
У	-8.0	-1.9	-0.5	0.5	1.6		

(b)



The graph of $y = \frac{x^3}{8} - \frac{2}{x^2}$ for $-3.5 \le x \le -0.5$ has already been drawn. On the grid, draw the graph of $y = \frac{x^3}{8} - \frac{2}{x^2}$ for $0.5 \le x \le 3.5$.

(d)
$$\frac{x^3}{8} - \frac{2}{x^2} = k$$
 and k is an integer.

Write down a value of k when the equation $\frac{x^3}{8} - \frac{2}{x^2} = k$ has

- (i) one answer,
 $k = \dots \dots \dots [1]$

 (ii) three answers.
 $k = \dots \dots \dots [1]$
- (e) By drawing a suitable tangent, estimate the gradient of the curve where x = -3.

.....[3]

(f) (i) By drawing a suitable line on the grid, find x when $\frac{x^3}{8} - \frac{2}{x^2} = 6 - x$.

(ii) The equation
$$\frac{x^3}{8} - \frac{2}{x^2} = 6 - x$$
 can be written as $x^5 + ax^3 + bx^2 + c = 0$.
Find the values of *a*, *b* and *c*.

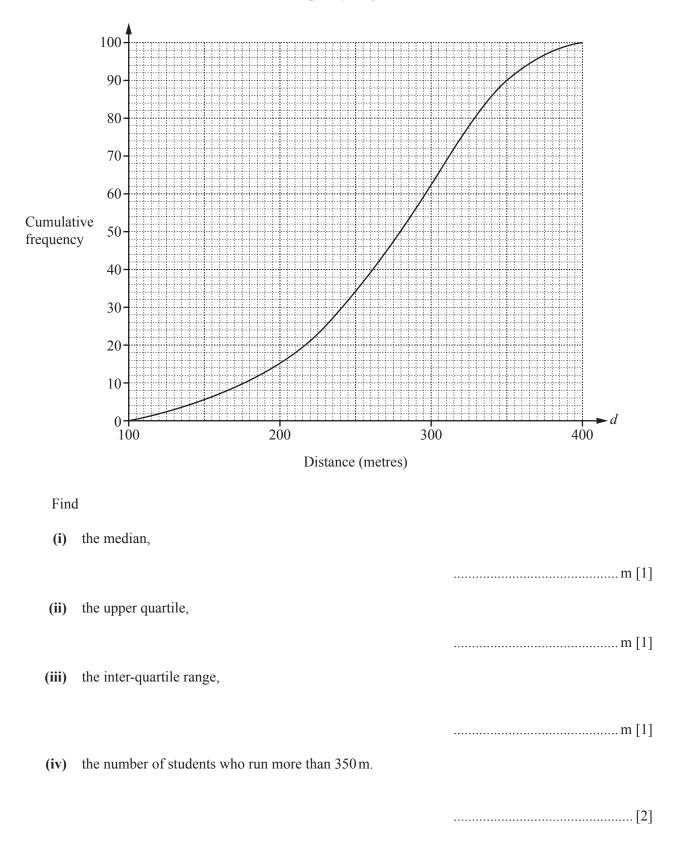
$$a = \dots$$

$$b = \dots$$

$$c = \dots$$
[4]

6 (a) There are 100 students in group A.

The teacher records the distance, d metres, each student runs in one minute. The results are shown in the cumulative frequency diagram.



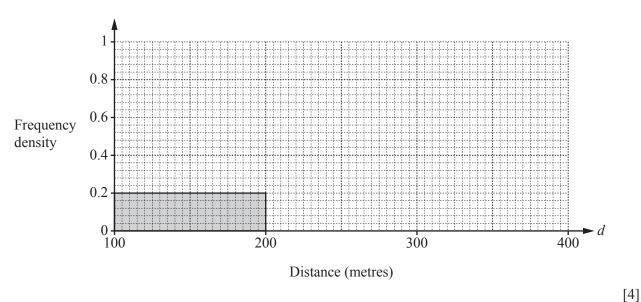
(b) There are 100 students in group *B*. The teacher records the distance, *d* metres, each of these students runs in one minute. The results are shown in the frequency table.

Distance (<i>d</i> metres)	$100 < d \le 200$	$200 < d \le 250$	$250 < d \le 280$	$280 < d \le 320$	$320 < d \le 400$
Number of students	20	22	30	16	12

(i) Calculate an estimate of the mean distance for group *B*.

.....m [4]

(ii) Complete the histogram to show the information in the frequency table.

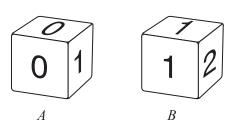


(c) For the 100 students in group B, the median is 258 m.

Complete the statement.

On average, the students in group A run than the students in group B. [1]





The diagram shows two fair dice. The numbers on dice A are 0, 0, 1, 1, 1, 3. The numbers on dice B are 1, 1, 2, 2, 2, 3. When a dice is rolled, the score is the number on the top face.

(a) Dice *A* is rolled once.

Find the probability that the score is not 3.

.....[1]

(b) Dice *A* is rolled twice.

Find the probability that the score is 0 both times.

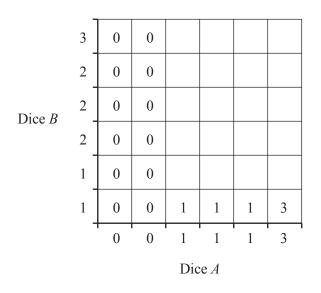
.....[2]

(c) Dice *A* is rolled 60 times.

Calculate an estimate of the number of times the score is 0.

.....[1]

- (d) Dice *A* and dice *B* are each rolled once. The product of the scores is recorded.
 - (i) Complete the possibility diagram.



[2]

- (ii) Find the probability that the product of the scores is
 - **(a)** 2,
 - (b) greater than 3.

.....[1]

.....[1]

(e) Eva keeps rolling dice *B* until 1 is scored.

Find the probability that this happens on the 5th roll.

.....[2]

		16	www.aynamiopapole.com
(a)	The	cost of 1 apple is <i>a</i> cents. cost of 1 pear is <i>p</i> cents. total cost of 7 apples and 9 pears is 354 cents.	
	(i)	Write down an equation in terms of a and p .	
			[1]
	(ii)	The cost of 1 pear is 2 cents more than the cost of 1 apple.	
		Find the value of <i>a</i> and the value of <i>p</i> .	
			<i>a</i> =
			<i>p</i> =[3]
(b)	Rov	vena walks 2 km at an average speed of $x \text{ km/h}$.	
	(i)	Write down an expression, in terms of x , for the time taken	
			h[1]
	(ii)	Rowena then walks 3 km at an average speed of $(x - 1)$ km/ The total time taken to walk the 5 km is 2 hours.	'n.
		(a) Show that $2x^2 - 7x + 2 = 0$.	

(b) Find the value of x.Show all your working and give your answer correct to 2 decimal places.

x =[4]

9 f(x) = 1-2x g(x) = x+4 $h(x) = x^2+1$

(a) Find f(-1).

.....[1]

(b) Solve the equation.

2f(x) = g(x)

x =[2]

(c) Find fg(x).Give your answer in its simplest form.

(d) Find hh(2).

.....[2]

.....[2]

(e) Find $f^{-1}(x)$.

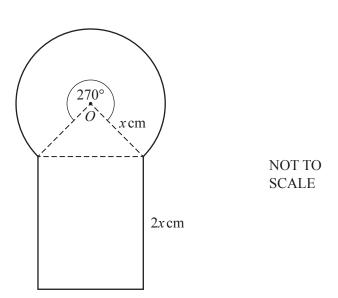
 $f^{-1}(x) = \dots [2]$

(f) $hgf(x) = 4x^2 + px + q$

Find the value of p and the value of q.

 $p = \dots$ $q = \dots [4]$

Question 10 is printed on the next page.



The diagram shows a sector of a circle, a triangle and a rectangle. The sector has centre O, radius x cm and angle 270°. The rectangle has length 2x cm.

The total area of the shape is $kx^2 \text{ cm}^2$.

(a) Find the value of k.

 $k = \dots [5]$

(b) Find the value of x when the total area is 110 cm^2 .

 $x = \dots [2]$

Cambridge International Examinations is part of the Cambridge Assessment Group. Cambridge Assessment is the brand name of University of Cambridge Local Examinations Syndicate (UCLES), which is itself a department of the University of Cambridge.

Permission to reproduce items where third-party owned material protected by copyright is included has been sought and cleared where possible. Every reasonable effort has been made by the publisher (UCLES) to trace copyright holders, but if any items requiring clearance have unwittingly been included, the publisher will be pleased to make amends at the earliest possible opportunity.

To avoid the issue of disclosure of answer-related information to candidates, all copyright acknowledgements are reproduced online in the Cambridge International Examinations Copyright Acknowledgements Booklet. This is produced for each series of examinations and is freely available to download at www.cie.org.uk after the live examination series.