## Cambridge IGCSE<sup>™</sup>

0580/42
une 2022
) minutes

You must answer on the question paper.

You will need: Geometrical instruments

## INSTRUCTIONS

- Answer **all** questions.
- Use a black or dark blue pen. You may use an HB pencil for any diagrams or graphs.
- Write your name, centre number and candidate number in the boxes at the top of the page.
- Write your answer to each question in the space provided.
- Do **not** use an erasable pen or correction fluid.
- Do **not** write on any bar codes.
- You should use a calculator where appropriate.
- You may use tracing paper.
- You must show all necessary working clearly.
- Give non-exact numerical answers correct to 3 significant figures, or 1 decimal place for angles in degrees, unless a different level of accuracy is specified in the question.

This document has 20 pages. Any blank pages are indicated.

• For  $\pi$ , use either your calculator value or 3.142.

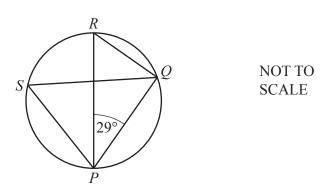
## INFORMATION

- The total mark for this paper is 130.
- The number of marks for each question or part question is shown in brackets [].

1 (a) Find the lowest common multiple (LCM) of 30 and 75.

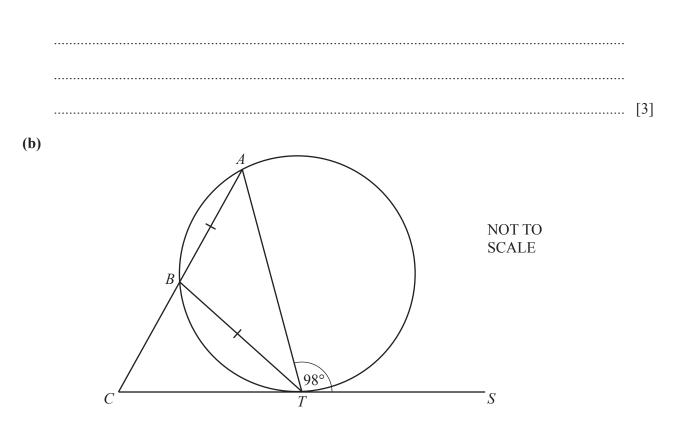
(b)	Share \$608 in the ratio $4:5:7$ .		[2]
(c)	5	δ δ δ	[3]
(d)	Write 0.27 as a fraction.		[2]
(e)	A stone has volume $45 \text{ cm}^3$ and mass 126 g. Find the density of the stone, giving the units of your answer. [Density = mass $\div$ volume]		[1]
			[2]

2 (a)



The points P, Q, R and S lie on a circle with diameter PR.

Work out the size of angle PSQ, giving a geometrical reason for each step of your working.



The points *A*, *B* and *T* lie on a circle and *CTS* is a tangent to the circle at *T*. *ABC* is a straight line and AB = BT. Angle  $ATS = 98^{\circ}$ .

Work out the size of angle ACT.

Angle  $ACT = \dots$  [4]

- 3 A line, l, joins point F(3, 2) and point G(-5, 4).
  - (a) Calculate the length of line *l*.

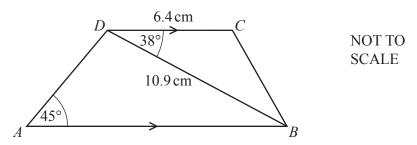
.....[3]

(b) Find the equation of the perpendicular bisector of line *l* in the form y = mx + c.

(c) A point *H* lies on the *y*-axis such that the distance GH = 13 units. Find the coordinates of the two possible positions of *H*.

(.....) and (.....) [4]





*ABCD* is a trapezium with *DC* parallel to *AB*.  $DC = 6.4 \text{ cm}, DB = 10.9 \text{ cm}, \text{ angle } CDB = 38^{\circ} \text{ and angle } DAB = 45^{\circ}.$ 

(a) Find CB.


(b) (i) Find angle *ADB*.

Angle  $ADB = \dots$ [1]

(ii) Find AB.

(c) Calculate the area of the trapezium.

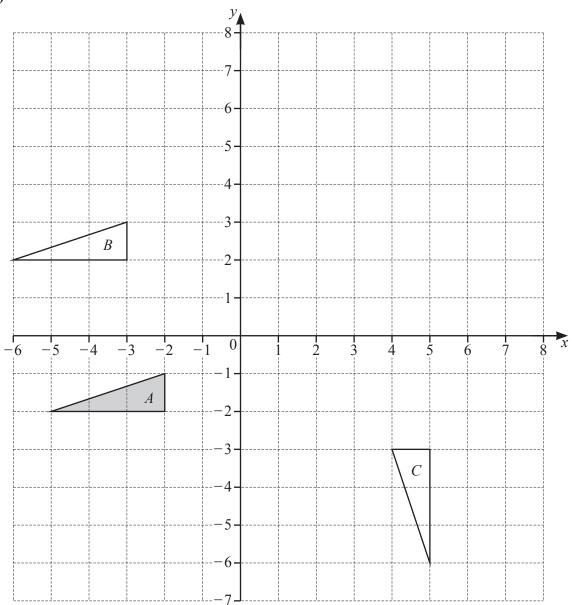
5 (a) Draw the lines of symmetry of the rectangle.



7

[2]





(i)	Describe fully the <b>single</b> transformation that maps				
	<b>(a)</b>	triangle A onto triangle B,			
			[2]		
	(b)	triangle A onto triangle C.			
			[3]		
(ii)	<b>(a)</b>	Draw the image of triangle A after reflection in $y = 2$ .	[2]		
	(b)	Draw the image of triangle A after enlargement by scale factor $-2$ , centre $(-1, 1)$ .	[2]		

6 (a) At a festival, 380 people out of 500 people questioned say that they are camping. There are 55 300 people at the festival.

Calculate an estimate of the total number of people camping at the festival.

.....[2]

(b) 12 friends travel to the festival.5 travel by car, 4 travel by bus and 3 travel by train.Two people are chosen at random from the 12 friends.

Calculate the probability that they travel by different types of transport.

.....[4]

(c) Arno buys a student ticket for \$43.68. This is a saving of 16% on the full price of a ticket.

Calculate the full price of a ticket.

- (d) At a football match, there are 29800 people, correct to the nearest 100.
  - (i) At the end of the football match, the people leave at a rate of 400 people per minute, correct to the nearest 50 people.

Calculate the lower bound for the number of minutes it takes for all the people to leave.

..... min [3]

(ii) At a cricket match there are 27 500 people, correct to the nearest 100. Calculate the upper bound for the difference between the number of people at the football match and at the cricket match.

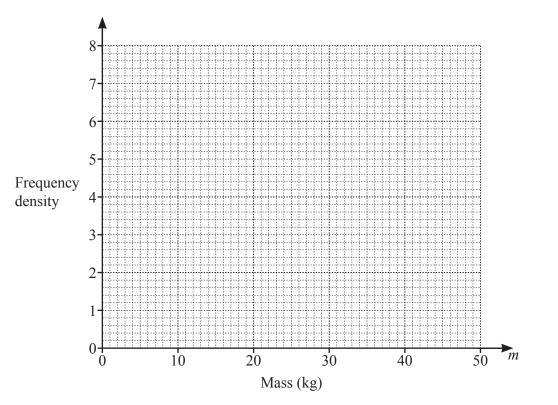
Mass ( <i>m</i> kg)	$0 < m \leq 10$	$10 < m \leq 20$	$20 < m \leq 25$	$25 < m \leq 40$	$40 < m \le 50$
Frequency	12	38	32	50	18

7 Information about the mass, m kg, of each of 150 children is recorded in the frequency table.

(a) Calculate an estimate of the mean mass.

..... kg [4]

(b) Draw a histogram to show the information in the table.



(c) (i) Use the frequency table to complete this cumulative frequency table.

Mass ( <i>m</i> kg)	<i>m</i> ≤ 10	$m \leq 20$	<i>m</i> ≤ 25	$m \leq 40$	$m \leq 50$	
Cumulative frequency						
		·	·		·	[2]

(ii) Calculate the percentage of children with a mass greater than 10 kg.

8 (a) Solve.

$$10 - 3p = 3 + 11p$$

 $p = \dots [2]$ 

(b) Make *m* the subject of the formula.

$$mc^2 - 2k = mg$$

 $m = \dots [3]$ 

(c) Solve.  $\frac{1}{x-3} + \frac{4}{2x+3} = 1$ 

 $x = \dots$  or  $x = \dots$  [5]

(d) Solve the simultaneous equations. You must show all your working.

x + 2y = 12 $5x + y^2 = 39$ 

13

*x* = .....*y* = .....

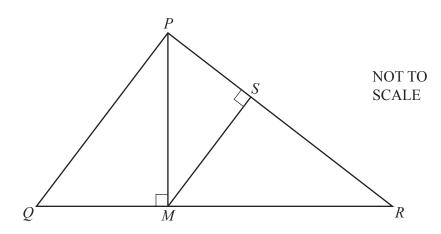
 $x = \dots \qquad y = \dots \qquad [5]$ 

(e) Expand and simplify.

(2x-3)(x+6)(x-4)

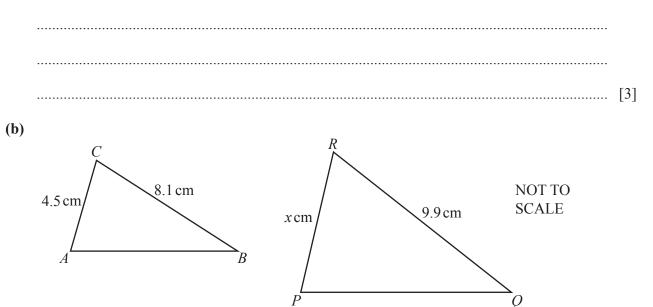
.....[3]

9 (a)



In triangle *PQR*, *M* lies on *QR* and *S* lies on *PR*.

Explain, giving reasons, why triangle *PMR* is similar to triangle *MSR*.



Triangle *ABC* is similar to triangle *PQR*.

(i) Find the value of x.

 $x = \dots [2]$ 

(ii) The area of triangle PQR is  $25 \text{ cm}^2$ .

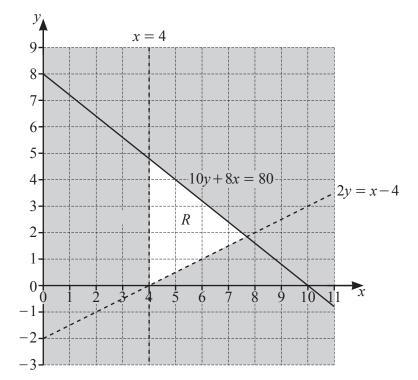
Calculate the area of triangle *ABC*.

10 (a) Find all the positive integers which satisfy the inequality.

3n-8 > 5n-15

.....[2]





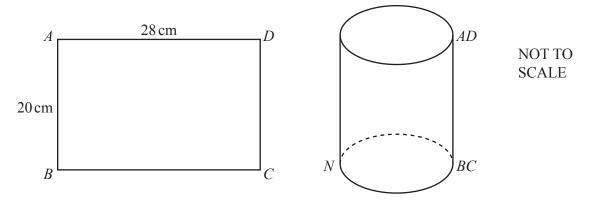
The region marked R is defined by three inequalities.

(i) Find these three inequalities.

[3]

(ii) Write down the largest value of 3x + y in the region R for integers x and y.

11 (a)



16

A rectangular sheet of paper *ABCD* is made into an open cylinder with the edge *AB* meeting the edge *DC*. AD = 28 cm and AB = 20 cm.

(i) Show that the radius of the cylinder is 4.46 cm, correct to 3 significant figures.

(ii) Calculate the volume of the cylinder.

[2]

(iii) N is a point on the base of the cylinder, such that BN is a diameter.

Calculate the angle between AN and the base of the cylinder.

......[3]

(b) The volume of a solid cone is 310 cm<sup>3</sup>.The height of the cone is twice the radius of its base.

Calculate the slant height of the cone.

[The volume, *V*, of a cone with radius *r* and height *h* is  $V = \frac{1}{3}\pi r^2 h$ .]

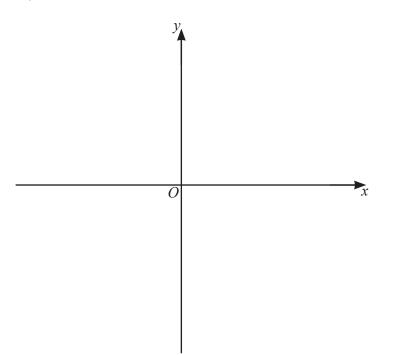
[5]

- 12 A curve has equation  $y = x^3 kx^2 + 1$ . When x = 2, the gradient of the curve is 6.
  - (a) Show that k = 1.5.

(b) Find the coordinates of the two stationary points of  $y = x^3 - 1.5x^2 + 1$ . You must show all your working.

 $(\dots, \dots, \dots, \dots)$  and  $(\dots, \dots, \dots)$  [4]

- 19
- (c) Sketch the curve  $y = x^3 1.5x^2 + 1$ .



[2]

**BLANK PAGE** 

Permission to reproduce items where third-party owned material protected by copyright is included has been sought and cleared where possible. Every reasonable effort has been made by the publisher (UCLES) to trace copyright holders, but if any items requiring clearance have unwittingly been included, the publisher will be pleased to make amends at the earliest possible opportunity.

To avoid the issue of disclosure of answer-related information to candidates, all copyright acknowledgements are reproduced online in the Cambridge Assessment International Education Copyright Acknowledgements Booklet. This is produced for each series of examinations and is freely available to download at www.cambridgeinternational.org after the live examination series.

Cambridge Assessment International Education is part of Cambridge Assessment. Cambridge Assessment is the brand name of the University of Cambridge Local Examinations Syndicate (UCLES), which is a department of the University of Cambridge.