| | Cambridge Assessment Interna Cambridge International General (| | | | | ation |
|------------------|---|----------|---|----|----------------------|--------------------|
| | CANDIDATE NAME | | | | | |
| | CENTRE NUMBER | | | | CANDIDATE NUMBER | |
| ω | MATHEMATIC | CS | | | | 0580/43 |
| 0 | Paper 4 (Exte | ended) | | | | May/June 2019 |
| 7 | | | | | | 2 hours 30 minutes |
| | Candidates answer on the Question Paper. | | | | | |
| ο Ο Φ * | Additional Mat | terials: | Electronic calculat Tracing paper (opt | ÷. | Geometrical instrume | nts |

READ THESE INSTRUCTIONS FIRST

Write your centre number, candidate number and name on all the work you hand in.

Write in dark blue or black pen.

You may use an HB pencil for any diagrams or graphs.

Do not use staples, paper clips, glue or correction fluid.

DO NOT WRITE IN ANY BARCODES.

Answer all questions.

If working is needed for any question it must be shown below that question.

Electronic calculators should be used.

If the degree of accuracy is not specified in the question, and if the answer is not exact, give the answer to three significant figures. Give answers in degrees to one decimal place.

For π , use either your calculator value or 3.142.

At the end of the examination, fasten all your work securely together.

The number of marks is given in brackets [] at the end of each question or part question. The total of the marks for this paper is 130.

1 Here is part of a train timetable for a journey from London to Marseille. All times given are in local time.

The local time in Marseille is 1 hour ahead of the local time in London.

| London | 0719 |
|-----------|------|
| Ashford | 0755 |
| Lyon | 1300 |
| Avignon | 1408 |
| Marseille | 1446 |

(a) (i) Work out the total journey time from London to Marseille. Give your answer in hours and minutes.

...... h min [2]

(ii) The distance from London to Ashford is 90 km. The local time in London is the same as the local time in Ashford.

Work out the average speed, in km/h, of the train between London and Ashford.

..... km/h [3]

(iii) During the journey, the train takes 35 seconds to completely cross a bridge. The average speed of the train during this crossing is 90 km/h. The length of the train is 95 metres.

Calculate the length, in metres, of this bridge.

..... m [4]

(b) The fares for the train journey are shown in the table below.

| From London to Marseille | Standard fare | Premier fare | | |
|--------------------------|---------------|--------------|--|--|
| Adult | \$84 | \$140 | | |
| Child | \$60 | \$96 | | |

(i) For the standard fare, write the ratio adult fare : child fare in its simplest form.

(ii) For an adult, find the percentage increase in the cost of the standard fare to the premier fare.

(iii) For one journey from London to Marseille, the ratio

number of adults : number of children = 11 : 2.

There were 220 adults in total on this journey. All of the children and 70% of the adults paid the standard fare. The remaining adults paid the premier fare.

Calculate the total of the fares paid by the adults and the children.

(c) There were 3.08×10^5 passengers that made this journey in 2018. This was a 12% decrease in the number of passengers that made this journey in 2017.

Find the number of passengers that made this journey in 2017. Give your answer in standard form.

......[3]

(a) Solve. 5x - 17 = 7x + 3

2

(b) Find the integer values of *n* that satisfy this inequality.

 $-7 < 4n \le 8$

.....[3]

(c) Simplify.

(i) $a^3 \times a^6$

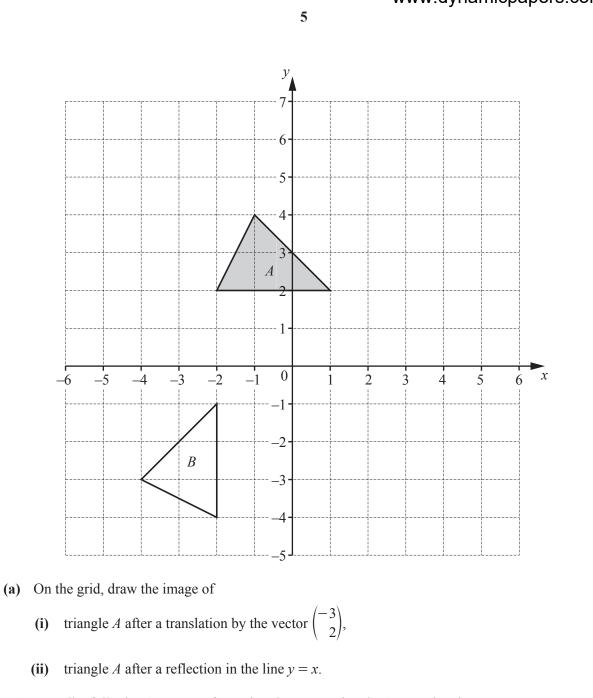
......[1]

(ii) $(5xy^2)^3$

.....[2]

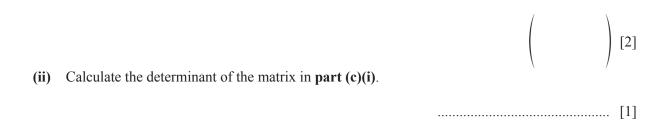
(iii) $\left(\frac{27x^{12}}{64y^3}\right)^{-\frac{1}{3}}$

.....[3]



(b) Describe fully the single transformation that maps triangle A onto triangle B.

| | | | [3] |
|-----|-----|---|-----|
| (c) | (i) | Find the matrix that represents an enlargement, scale factor -2 , centre $(0, 0)$. | |



(i)

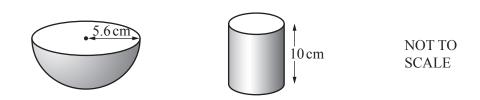
(ii)

3

[2]

[2]

4 (a)



6

The diagram shows a hemispherical bowl of radius 5.6 cm and a cylindrical tin of height 10 cm.

(i) Show that the volume of the bowl is 368 cm^3 , correct to the nearest cm³. [The volume, *V*, of a sphere with radius *r* is $V = \frac{4}{3}\pi r^3$.]

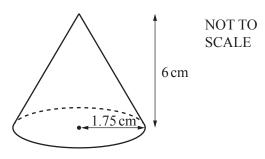
[2]

(ii) The tin is completely full of soup.When all the soup is poured into the empty bowl, 80% of the volume of the bowl is filled.

Calculate the radius of the tin.

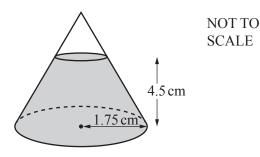
..... cm [4]

(b)



The diagram shows a cone with radius 1.75 cm and height 6 cm.

(i) Calculate the total surface area of the cone. [The curved surface area, A, of a cone with radius r and slant height l is $A = \pi r l$.] (ii)



The cone contains salt to a depth of 4.5 cm. The top layer of the salt forms a circle that is parallel to the base of the cone.

(a) Show that the volume of the salt inside the cone is 18.9 cm^3 , correct to 1 decimal place. [The volume, V, of a cone with radius r and height h is $V = \frac{1}{3}\pi r^2 h$.]

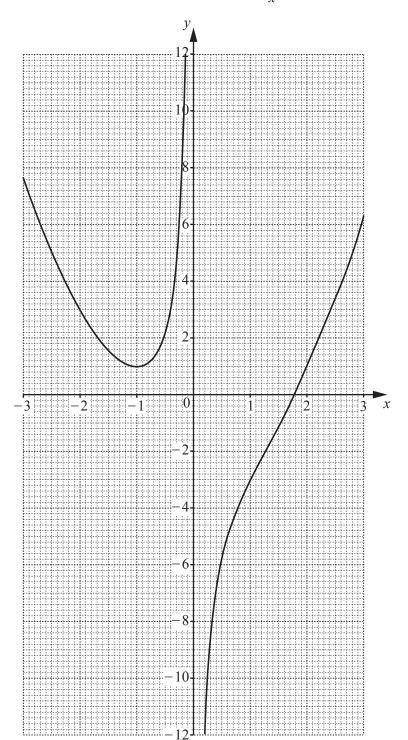
(b) The salt is removed from the cone at a constant rate of $200 \,\mathrm{mm^3}$ per second.

Calculate the time taken for the cone to be completely emptied. Give your answer in seconds, correct to the nearest second.

.....s [3]

[4]

5 The diagram shows the graph of y = f(x) where $f(x) = x^2 - \frac{2}{x} - 2, x \neq 0$.



- (a) Use the graph to find
 - (i) f(1),
 (ii) ff(-2).

.....[2]

(b) On the grid opposite, draw a suitable straight line to solve the equation $x^2 - \frac{2}{x} - 7 = -3x$ for $-3 \le x \le 3$.

 $x = \dots$ or $x = \dots$ [4]

(c) By drawing a suitable tangent, find an estimate of the gradient of the curve at x = -2.

.....[3]

(d) (i) Complete the table for y = g(x) where $g(x) = 2^{-x}$ for $-3 \le x \le 3$.

| x | -3 | -2 | -1 | 0 | 1 | 2 | 3 |
|---|----|----|----|---|-----|---|-------|
| У | | | 2 | 1 | 0.5 | | 0.125 |

[3]

[3]

(ii) On the grid opposite, draw the graph of y = g(x).

(iii) Use your graph to find the **positive** solution to the equation f(x) = g(x).

x = [1]

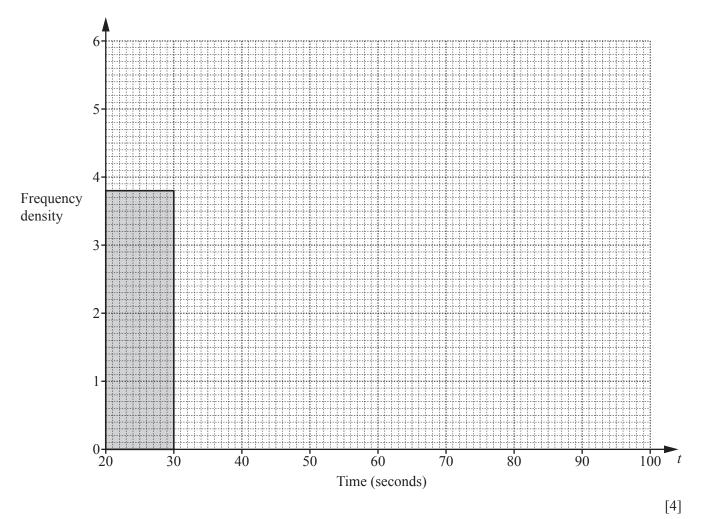
6 The table shows the time, *t* seconds, taken by each of 120 boys to solve a puzzle.

| Time (<i>t</i> seconds) | $20 < t \le 30$ | $30 < t \le 35$ | $35 < t \le 40$ | $40 < t \le 60$ | $60 < t \le 100$ |
|-----------------------------|-----------------|-----------------|-----------------|-----------------|------------------|
| Frequency | 38 | 27 | 21 | 16 | 18 |

(a) Calculate an estimate of the mean time.



(b) On the grid, complete the histogram to show the information in the frequency table.



- 7 A straight line joins the points A(-2, -3) and C(1, 9).
 - (a) Find the equation of the line AC in the form y = mx + c.

y = [3]

(b) Calculate the acute angle between AC and the x-axis.

.....[2]

- (c) ABCD is a kite, where AC is the longer diagonal of the kite. *B* is the point (3.5, 2).
 - (i) Find the equation of the line *BD* in the form y = mx + c.

y = [3]

(ii) The diagonals AC and BD intersect at (-0.5, 3).

Work out the co-ordinates of D.

(.....) [2]

- 8 (a) Angelo has a bag containing 3 white counters and x black counters. He takes two counters at random from the bag, without replacement.
 - (i) Complete the following statement.

The probability that Angelo takes two black counters is

$$\frac{x}{x+3} \times \underline{\qquad}$$
[2]

- (ii) The probability that Angelo takes two black counters is $\frac{7}{15}$.
 - (a) Show that $4x^2 25x 21 = 0$.

[4]

(b) Solve by factorisation.

$$4x^2 - 25x - 21 = 0$$

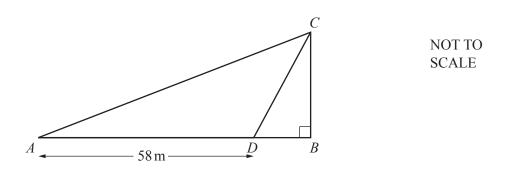
 $x = \dots$ or $x = \dots$ [3]

(c) Write down the number of black counters in the bag.

(b) Esme has a bag with 5 green counters and 4 red counters.She takes three counters at random from the bag without replacement.

Work out the probability that the three counters are all the same colour.

......[4]



In the diagram, *BC* is a vertical wall standing on horizontal ground *AB*. *D* is the point on *AB* where AD = 58 m. The angle of elevation of *C* from *A* is 26°. The angle of elevation of *C* from *D* is 72°.

(i) Show that AC = 76.7 m, correct to 1 decimal place.

(ii) Calculate BD.

[5]

BD = m [3]

- (b) Triangle *EFG* has an area of 70 m^2 . *EF* : *FG* = 1 : 2 and angle *EFG* = 40° .
 - (i) Calculate *EF*.

 $EF = \dots m [4]$

(ii) A different triangle PQR also has an area of 70 m^2 . PQ : QR = 1 : 2 and PQ = EF.

Find angle *PQR*.

Angle $PQR = \dots$ [1]

Question 10 is printed on the next page.

| 10 | (a) | | | 19, | 15, | 11, | 7, | | |
|----|-----|-------|--|--------------------|----------|-----|----|-----|--|
| | | (i) | Write down the next two terms of the sequence. | | | | | | |
| | | (ii) | Find the <i>n</i> th term of this seq | uence. | | | | | |
| | | (iii) | Find the value of <i>n</i> when the | e <i>n</i> th terr | m is –65 | 5. | | [2] | |

16

 $n = \dots [2]$

(b) Another sequence has *n*th term $2n^2 + 5n - 15$.

Find the difference between the 4th term and the 5th term of this sequence.

Permission to reproduce items where third-party owned material protected by copyright is included has been sought and cleared where possible. Every reasonable effort has been made by the publisher (UCLES) to trace copyright holders, but if any items requiring clearance have unwittingly been included, the publisher will be pleased to make amends at the earliest possible opportunity.

To avoid the issue of disclosure of answer-related information to candidates, all copyright acknowledgements are reproduced online in the Cambridge Assessment International Education Copyright Acknowledgements Booklet. This is produced for each series of examinations and is freely available to download at www.cambridgeinternational.org after the live examination series.

Cambridge Assessment International Education is part of the Cambridge Assessment Group. Cambridge Assessment is the brand name of the University of Cambridge Local Examinations Syndicate (UCLES), which itself is a department of the University of Cambridge.