

Cambridge International Examinations

Cambridge International General Certificate of Secondary Education

INFORMATION AND COMMUNICATION TECHNOLOGY

0417/31

Paper 3 Practical Test B

March 2017

MARK SCHEME
Maximum Mark: 80

Published

This mark scheme is published as an aid to teachers and candidates, to indicate the requirements of the examination. It shows the basis on which Examiners were instructed to award marks. It does not indicate the details of the discussions that took place at an Examiners' meeting before marking began, which would have considered the acceptability of alternative answers.

Mark schemes should be read in conjunction with the question paper and the Principal Examiner Report for Teachers.

Cambridge will not enter into discussions about these mark schemes.

Cambridge is publishing the mark schemes for the March 2017 series for most Cambridge IGCSE[®], Cambridge International A and AS Level components and some Cambridge O Level components.

® IGCSE is a registered trademark.

This syllabus is approved for use in England, Wales and Northern Ireland as a Cambridge International Level 1/Level 2 Certificate.



Task 1 - Evidence Document

This mark scheme includes the screenshots of the printed evidence that candidates should have included and screen shots from the Evidence Document.

Task 2 - Web Page

You work for Hothouse Design and will develop web pages for the Goa Elephant Sanctuary. Many of the people who will view the web page have very slow internet connection, so efficient markup must be used.

No.	Steps	Mark
	Create a new folder called m17_html Locate the following files and store them in your m17_html folder. m17bg1.jpg m17bg2.jpg m17img1.jpg m17img3.jpg m17img4.jpg m17img6.jpg m17img6.jpg m17img7.jpg m17img8.jpg m17img8.jpg m17img8.jpg m17logo.jpg m17logo.jpg	

© UCLES 2017 Page 2 of 21

No.	Steps				
1	Create a web page called m17ges.htm This web page must work in all browsers and will have a table structure as shown below. Each table cell is identified with a letter and all dimensions are in pixels:	10			
	A 900 × 200				
	B 900 x 120				
	C D E F 225 × 225 E 225 × 225				
	G 225 × 100 H 225 × 100 I 225 × 100 J 225 × 100				
	K 900 × 60				
	on your final web page. - displayed in the browser with no letters from QP visible (1 mark) - table borders not visible (1 mark) - table width (or td width 1st, 2nd or last row) set to 900px (1 mark) - top row 200 high (1 mark) - row 1 & 2 colspan set to 4 (1 mark) - row 2 set to 120 high (1 mark) - row 3 set to 225 high (1 mark) - rows 3 & 4 4 equal (225px or 25%) cell widths (1 mark) - row 4 set to 100 high (1 mark) - row 5 set to 60 high & colspan set to 4 (1 mark)	1			
2	Place in cell A the image m17logo.jpg				
	Goa Elephant Sanctuary logo placed in top row (1 mark)				
3	Enter in cell B the text A leader in conservation and development. Watch, eat, ride, enjoy, donate, conserve Set this text as style h1.	2			
	text 100% correct (1 mark)text set into style h1 (1 mark)				

© UCLES 2017 Page 3 of 21

No.	Steps	Mark
4	Using the most appropriate image from m17img1.jpg to m17img8.jpg, place in cell:	2
	C the image of a meal being cooked	
	D the image of an elephant ride	
	 E the image of a jungle F the image of an envelope. 	
	Title image of an envelope.	
	 4 correct insertions of image (2 marks) 	
	 3 correct insertions of image (1 mark) 0, 1 or 2 correct insertions of image (0 marks) 	
	- 0, 1 of 2 correct insertions of image (0 marks)	
5	Make sure appropriate text is displayed if any image is not available.	1
	appropriate text set for alt text attribute for all 5 images (1 mark)	
6	In cell:	2
	G enter the text Local cooking	
	H enter the text Elephant rides	
	 I enter the text Remote jungle location J enter the text Contact us 	
	J'enter the text contact us	
	Set all this text as style h2.	
	 all 4 elements of text 100% correct (1 mark) 	
	all text set into style h2 (1 mark)	
7	Place in cell K the text Page created for Hothouse Design by followed by your name, Centre number and candidate number. Set this text as style h3.	2
	 text 100% correct plus candidate details (1 mark) text set into style h3 (1 mark) 	
8	Centre align the table in the browser.	1
	table centre aligned within browser window (1 mark)	
9	Create a hyperlink from the image of the envelope to send an email message to GES@cie.org.uk with a subject line Book me a visit!	5
	 anchor from image m17img8.jpg (1 mark) href="mailto: (1 mark)" GES@cie.org.uk (1 mark) ?subject= (1 mark) Book me a visit!" (1 mark) 	
10	Attach the stylesheet m17ss.css to the web page. Save the web page.	1
	 stylesheet m17ss.css attached to web page (1 mark) 	

© UCLES 2017 Page 4 of 21

No.	Steps							
	ylesheet has been created but needs to be improved using the most efficient syntax. No our stylesheet contains no html.	/lake						
11	Open and examine the stylesheet m17ss.css Add the following to this stylesheet:							
	h1, h2 and h3 Corsiva Hebrew if this is not available then Candara if neither of these fonts are available, the browser's default sans-serif font.							
	Set the file m17bg1.jpg as the background image.							
	Set this image so that it is tiled (repeated) and overrides the browser's default settings,							
	Add your name, Centre number and candidate number as a comment to the bottom of your stylesheet. Save this stylesheet in your m17_html folder.							
	- h1,h2,h3 "Corsiva Hebrew" (1 mark)							
	– , Candara (1 mark)– , sans-serif (1 mark)							
	- body background-image: url('m17bg1.jpg'); (1 mark)							
	background-repeat: repeat (1 mark)							
	table,td {border: 0} (1 mark)use of h1,h2,h3 for efficient syntax for heading-styles (1 mark)							
	- correct comment added at bottom of stylesheet with /* format */ (1 mark)							
12	A website is tested before it is uploaded to the internet. Hyperlinks will be tested as part of the test strategy.							
	List 4 questions in your own words that could be used within the test plan to test these hyperlinks.							
	 4 from: Is hyperlink from correct text/image? Do hyperlinks to anchors within the page work? Do hyperlinks to other pages in this site work? Do hyperlinks to email open the editor/software? Do hyperlinks to email have the correct address/subject line? Do all external hyperlinks to existing URLs work? Are planned URL's owned/available for purchase? 							
	(1 mark for each, max 4 marks)							
13	Open the stylesheet m17ss.css Replace the background image <i>m17bg1.jpg</i> with the image m17bg2.jpg Save this stylesheet in your m17_html folder.	1						
	 browser view displays second background image. (1 mark) 							

© UCLES 2017 Page 5 of 21

No.	Steps	Mark					
14	Evaluate in your own words the change of background image.						
	4 from: First background gives clear contrast to text/second does not have clear contrast Structure of webpage is clear with first background Second background image is unsuitable as it shifts from light to dark and is tiled Second background image relates to the context of the business as it includes an image of an elephant In second background it does not look like a professional company site Logo has poor contrast between background and colours of the logo						
	(1 mark for each, max 4 marks)						
		otal: 44					

© UCLES 2017 Page 6 of 21

Task 3 – Spreadsheet

You are going to prepare a spreadsheet model to calculate the weekly wages of the employees. You must use the most efficient methods in your spreadsheet. All currency values are in Indian rupees to 2 decimal places.

Employees are paid to work for 50 weeks in each year and get 2 weeks' unpaid holiday. Some employees are paid weekly and some are paid a monthly salary.

No.	Steps	Mark			
15	Open and examine the files m17wages.csv and m17data.csv in a spreadsheet package. Insert 2 new rows at the top of the wages file. Add text and formatting so that the wages spreadsheet looks like this:	10			
	A B C D E F G				
	Goa Elephant Sanctuary				
	3 Payroll number Forename Surname Pay type Job code Weekly wage Monthly salary				
	4 GES0001 Javas Sehgai CR. 5 GES0002 Krishna Mukherjee TA				
	2 new rows - inserted at top (1 mark) Row 1 - A1 to G1 merged (1 mark) - Sans-serif centre aligned font (1 mark) - black text, 100% accurate, largest font (1 mark) - light/mid grey background (1 mark) Row 2 - row height less than half row 3 (1 mark)				
	Row 3 - Serif left aligned font (1 mark) - white, italic text (1 mark) - black background (1 mark)				
	Sheet - all column widths fully visible (1 mark)				
16	Place your name, Centre number and candidate number on the left in the footer. Place an automated filename which includes the file path, on the right in the footer.	2			
	 name and candidate numbers on left in footer (1 mark) automated filename with file path placed on right in footer (1 mark) 				

© UCLES 2017 Page 7 of 21

No.	Steps	Mark
17	In cell D4 enter a function to lookup the <i>Pay type</i> from the contents of the file <i>m17data.csv</i>	5
	 VLOOKUP used (1 mark) E4, external file/sheet for code (1 mark) correct absolute range (1 mark) correct return column (1 mark) False parameter or sorted data in m17data (1 mark) 	
18	In cell F4 enter a formula to calculate the weekly wage for this employee using the annual salary from the file <i>m17data.csv</i> The formula must display the weekly wage only if the <i>Pay type</i> is <i>W</i> . If the <i>Pay type</i> is not <i>W</i> do not display anything in this cell.	8
	 =IF() with commas/semi-colons (1 mark) cell reference D4 (1 mark) ="W" (1 mark) ,VLOOKUP (E4) used (1 mark) external file/sheet and absolute range (1 mark) ,3 & False parameter or sorted data set (1 mark) /50 (1 mark) else return blank cell (1 mark) 	
19	In cell G4 enter a formula to calculate the monthly salary for this employee if the <i>Pay type</i> for this employee is <i>S</i> . If the <i>Pay type</i> for this employee is not <i>S</i> do not display anything in this cell.	5
	 =IF() with commas/semi-colons (1 mark) D4 = "S" (1 mark) ,correct lookup, absolute range, 3, False to return annual salary (1 mark) /12 (1 mark) else return blank cell (1 mark) 	
20	Replicate the formulae from steps 17 to 19 for all employees.	1
	 all 3 formulae replicated for all employees (1 mark) 	
21	Apply appropriate formatting to all cells.	1
	 columns F and G formatted to 2dp in rupees (1 mark) 	
22	Save and print the spreadsheet showing the formulae. Make sure: it is in landscape orientation the contents of all cells are fully visible.	1
	 Landscape orientation and contents of all cells fully visible (1 mark) 	
23	Print the spreadsheet showing the values. Make sure: the printout fits on a single page wide the contents of all cells are fully visible	1
	 Printout fits on single page wide and contents of all cells are fully visible (1 mark) 	

© UCLES 2017 Page 8 of 21

No.	Steps	Mark
24	Extract only the employees who earn less than 200 rupees a week. Sort the extract into ascending order of surname. Print the spreadsheet showing the values. Make sure: the printout fits on a single page wide the contents of all cells are fully visible.	2
	 extract less than 200 rupees a week. (1 mark) sorted into ascending order of Surname (1 mark) 	
		Total:

© UCLES 2017 Page 9 of 21

Question 11 - Evidence 1 background-image: url('m17bg1.jpg'); body background-repeat: repeat 1 h1,h2,h3 "Corsiva Hebrew" 1 h1 , Candara {font-weight:bold; 1 , sans-serif font-size:42px; 1 text-align:center} table.td {border: 0} 1 1 Use h1,h2,h3 for efficient syntax for heading-styles h2 {font-size:30px; Correct comment added with /* format */ 1 text-align:center; text-wrap:normal; word-wrap:break-word} h3 {font-size:24px} {background-image:url('m17bg1.jpg'); body background-repeat:repeat; color:#500000;} h1,h2,h3 {font-family:"Corsiva Hebrew", Candara, sans-serif;} table,td {border:0} /* A candidate, ZZ999, 9999 */

Question 12 - Evidence 2

4 from:

Is hyperlink from correct text/image?

Do hyperlinks to anchors within the page work?

Do hyperlinks to other pages in this site work?

Do hyperlinks to email open the editor/software?

Do hyperlinks to email have the correct address/subject line?

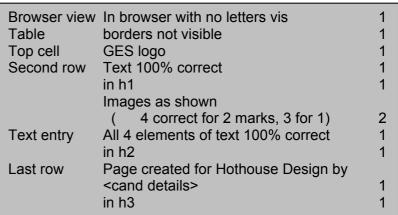
Do all external hyperlinks to existing URLs work?


Are planned URL's owned/available for purchase?

(1 mark for each, max 4 marks)

© UCLES 2017 Page 10 of 21

Question 12 - Evidence 3





© UCLES 2017 Page 11 of 21

```
Question 12 - Evidence 4
                          Stylesheet m17ss.css attached
<!DOCTYPE html>
<html>
<head>
 <link rel="stylesheet" href="m17ss.css">
</head>
                                      centre aligned in the window
                              Table
<body>
                                      width:900px
  <table border="1" style="margin-left:auto; margin-right:auto;
width:900px">
                                                              1
                              Top row
                                      height:200px
   <img src="m17logo.jpg" alt="GES logo image">
    Rows 1 and 2 colspan=4
                        2nd row
                                height:120px
   <h1>A leader in conservation and development.<br>
Watch, eat, ride, enjoy, donate, conserve...</h1>
    Row 3
                                      height:225px
                                                              1
   Rows 3 and 4
                                        4 equal (225px or 25%) cell
                                        widths
    <img src="m17img7.jpg" alt="Local cooking">
    <img src="m17img3.jpg" alt="Elephant ride">
    <img src="m17img5.jpg" alt="Jungle location">
    Alt attribute appropriate alt text for all 5 images
                                                             1
     <a href="mailto:GES@cie.org.uk?subject=Book%20me%20a%20visit!">
<img src="m17img8.jpg" alt="Contact us"></a>
    From m17img8.jpg only
           Hyperlink
                                           1
                   href="mailto:
                                           1
                   GES@cie.org.uk
                                           1
                   ?subject=
                                           1
                   Book me a visit!"
```

© UCLES 2017 Page 12 of 21

Row 4 height 100px 1

```
<h2>Local cooking</h2>
   <h2>Elephant rides</h2>
   <h2>Remote jungle location</h2>
   <h2>Contact us</h2>
   Row 5
                           height:60px and colspan=4
                                              1
  <h3>Page created for Hothouse Design by A Candidate,
ZZ999, 9999</h3>
   </body>
</html>
```

© UCLES 2017 Page 13 of 21

Background image attached Background image attached Coa Elephant Sanctuary A leader in conservation and development, Watch, eat, ride, enjoy, donate, conserve... Local codes Elephant rides Page created for Hothouse Design by A Candidate, 22999, 9999

© UCLES 2017 Page 14 of 21

Question 14 - Evidence 6

4 from:

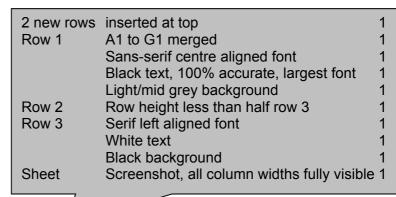
First background gives clear contrast to text/second does not have clear contrast Structure of webpage is clear with first background

Second background image is unsuitable as it shifts from light to dark and is tiled

Second background image relates to the context of the business as it includes an image of an elephant

In second background it does not look like a professional company site Logo has poor contrast between background and colours of the logo

(1 mark for each, max 4 marks)



Question 15 - Evidence 7

4	Α	В	С		E	F	G	
1	Goa Elephant Sanctuary							
			_,06,,	- ·	<i>-</i>	·coo.	7	
3	Payroll number	Forename	Surname	Pay type	Job code	Weekly w	age Monthly salary	
3	Payroll number GES0001	Forename Javas	Surname Sehgal	Pay type	Job code CR	Weekly w	age Monthly salary	

© UCLES 2017 Page 15 of 21

Cambridge IGCSE – Mark Scheme **PUBLISHED**

	A	В	С	D	E		
					Goa El		
1				,	Gua Li		
3	Payroll number	Forenam e	Surname	Pay type	Joh code		
4	GES0001	Javas	Sehgal	=VLOOKUP(E4,m17data.csyl\$A\$2;\$B\$20,2,FALSE)	Pay type	VLOOKUP()	
5	GES0002	Krishna	Mukherjee	=VLOOKUP(E5,m17data.csv!\$A\$2:\$B\$20,2,FALSE)	- 5 51	E4, External file/sheet for code	
6	GES0003	Drishti	Negi	=VLOOKUP(E6,m17data.csyl\$A\$2:\$B\$20,2,FALSE)		Correct absolute range	
7	GES0004	Bhavata	Vasa	=VLOOKUP(E7,m17data.csv!\$A\$2:\$B\$20,2,FALSE)	-	Correct return column	
8	GES0005	Amish	Khare	=VLOOKUP(E8,m17data.csyl\$A\$2:\$B\$20,2,FALSE)	-	False or sorted data in m17data	
9	GES0006	Ashvin	Rampersad	=VLOOKUP(E9,m17data.csy!\$A\$2:\$B\$20,2,FALSE)		Tailed of contour data in in in adda	
10	GES0007	Ben	Sehgal	=VLOOKUP(E10,m17data.csv!\$A\$2;\$B\$20,2,FALSE)	_ التا		
11	GES0008	Mithra	Saha	=VLOOKUP(E11,m17data.csv!\$A\$2:\$B\$20,2,FALSE)			
12	GES0009	Gokul	Dixit	=VLOOKUP(E12,m17data.csv!\$A\$2:\$B\$20,2	SL		
13	GES0011	Hari	Mehta	=VLOOKUP(E13,m17data.csv!\$A\$2:\$8\$20,2,FALSE)	AW		
14	GES0012	Brahmaputra	Bhat	=VLOOKUP(E14,m17data.csv!\$A\$2:\$B\$20,2,FALSE)	AD		
15	GES0015	Hari	Parsa	=VLOOKUP(E15,m17data.csv!\$A\$2:\$B\$20,2,FALSE)	AD		
16	GES0016	Shesha	Matthai	=VLOOKUP(E16,m17data.csv!\$A\$2:\$B\$20,2,FALSE)	AW		
17	GES0017	Jatin	Ganjoo	=VLOOKUP(E17,m17data.csvl\$A\$2;\$B\$20,2,FALSE)	CR		
18	GES0018	Salim	Tandon	=VLOOKUP(E18,m17data.csv!\$A\$2:\$B\$20,2,FALSE)	WT		
19	GES0019	Bhagwandas	Malik	=VLOOKUP(E19,m17data.csv!\$A\$2;\$B\$20,2,FALSE)	TS		
20	GES0020	Yash	Dayal	=VLOOKUP(E20,m17data.csv!\$A\$2:\$B\$20,2,FALSE)	CR		
21	GES0021	Mandar	Verma	=VLOOKUP(E21,m17data.csv!\$A\$2:\$B\$20,2,FALSE)	AD		
22	GES0024	Achir	Bhattacharya	=VLOOKUP(E22,m17data.csv!\$A\$2:\$B\$20,2,FALSE)	AW		
23	GES0025	Shiva	Beniwal	=VLOOKUP(E23,m17data.csv!\$A\$2:\$B\$20,2,FALSE)	PM		
24	GES0026	Drishti	Char	=VLOOKUP(E24,m17data.csv!\$A\$2:\$B\$20,2,FALSE)	SL		
25	GES0027	Kintan	Char	=VLOOKUP(E25,m17data.csv!\$A\$2:\$B\$20,2,FALSE)	AD		
26	GES0028	Indravadan	Goswami	=VLOOKUP(E26,m17data.csv!\$A\$2:\$B\$20,2,FALSE)	AW		
27	GES0029	Zohar	Dewangan	=VLOOKUP(E27,m17data.csv!\$A\$2:\$B\$20,2,FALSE)	WT		
28	GES0030	Kala	Nair	=VLOOKUP(E28,m17data.csv!\$A\$2:\$8\$20,2,FALSE)	IS		
29	GE50031	Aaral	Bhattacharya	=VLOOKUP(E29,m17data.csv!\$A\$2:\$B\$20,2,FALSE)	HD		
30	GES0032	Josha	Parsa	=VLOOKUP(E30,m17data.csvl\$A\$2:\$B\$20,2,FALSE)	IC		
31	GES0033	Amberley	Rajagopal	=VLOOKUP(E31,m17data.csv!\$A\$2;\$B\$20,2,FALSE)	IA		

A Candidate, ZZ999, 9999

D:\CIE\0417\2017\2017_Mar_0417_31\worked\m17_ZZ999_9999.xlsx

© UCLES 2017 Page 16 of 21

Cambridge IGCSE – Mark Scheme **PUBLISHED**

	A	В	С	D	E
32	GES0034	Chakra	Khare	=VLOOKUP(E32,m17data.csv!\$A\$2:\$B\$20,2,FALSE)	AD
33	GES0035	Aashish	Jain	=VLOOKUP(E33,m17data.csv!\$A\$2:\$B\$20,2,FALSE)	IS
34	GES0036	Tandu	Dora	=VLOOKUP(E34,m17data.csv!\$A\$2:\$B\$20,2,FALSE)	AW
35	GES0037	Viraj	Salvi	=VLOOKUP(E35,m17data.csv!\$A\$2:\$B\$20,2,FALSE)	AD
36	GES0039	Kintan	Char	=VLOOKUP(E36,m17data.csv!\$A\$2:\$B\$20,2,FALSE)	ST
37	GES0040	Lai	Dixit	=VLOOKUP(E37,m17data.csv!\$A\$2:\$B\$20,2,FALSE)	ST
38	GES0041	Kalima	Bail	=VLOOKUP(E38,m17data.csv!\$A\$2:\$B\$20,2,FALSE)	MD
39	GES0042	Alagan	Ganaka	=VLOOKUP(E39,m17data.csv!\$A\$2:\$B\$20,2,FALSE)	AD
40	GES0043	Nihal	Chopra	=VLOOKUP(E40,m17data.csv!\$A\$2:\$B\$20,2,FALSE)	WD
41	GES0044	Padm	Gandhi	=VLOOKUP(E41,m17data.csv!\$A\$2:\$B\$20,2,FALSE)	AD
42	GES0045	Imaran	Magar	=VLOOKUP(E42,m17data.csv!\$A\$2:\$B\$20,2,FALSE)	TS
43	GES0046	Anoushka	Mishra	=VLOOKUP(E43,m17data.csv!\$A\$2:\$B\$20,2,FALSE)	SL
44	GES0047	Ina	Bhat	=VLOOKUP(E44,m17data.csv!\$A\$2:\$B\$20,2,FALSE)	√S
45	GES0048	Ashvin	Mukherjee	=VLOOKUP(E45,m17data.csv!\$A\$2:\$B\$20,2,FALSE)	AD
46	GES0049	Ishanvi	Banerjee	=VLOOKUP(E46,m17data.csv!\$A\$2:\$B\$20,2,FALSE)	SL
47	GES0050	Ekadanta	Goswami	=VLOOKUP(E47,m17data.csv!\$A\$2:\$B\$20,2,FALSE)	WD
48	GES0051	Malajit	Arora	=VLOOKUP(E48,m17data.csv!\$A\$2;\$B\$20,2,FALSE)	SL
49	GES0052	Sahan	Bhavsar	=VLOOKUP(E49,m17data.csv!\$A\$2:\$B\$20,2,FALSE)	PM
50	GES0053	Palash	Jha	=VLOOKUP(E50,m17data.csv!\$A\$2:\$B\$20,2,FALSE)	AD
51	GES0054	Yash	Dwivedi	=VLOOKUP(E51,m17data.csv!\$A\$2:\$B\$20,2,FALSE)	WD
5 2	GES0055	Utkarsh	Bail	=VLOOKUP(E52,m17data.csv!\$A\$2;\$B\$20,2,FALSE)	AD
5 3	GES0056	Zohar	Parikh	=VLOOKUP(E53,m17data.csv!\$A\$2:\$B\$20,2,FALSE)	PR
54	GES0057	Shudra	Vaidya	=VLOOKUP(E54,m17data.csv!\$A\$2:\$B\$20,2,FALSE)	IS
55	GES0058	Jeevan	Agarwal	=VLOOKUP(E55,m17data.csv!\$A\$2:\$B\$20,2,FALSE)	ST
56	GES0059	James	Sehgal	=VLOOKUP(E56,m17data.csv!\$A\$2:\$B\$20,2,FALSE)	IM
57	GES0060	Gokul	Seth	=VLOOKUP(E57,m17data.csv!\$A\$2:\$B\$20,2,FALSE)	TS

A Candidate, ZZ999, 9999

 $D:\CIE\0 41 7\2 01 7\2 017 Mar_0 41 7_31\worked\mbox{m17_ZZ$999_9999.xlsx}$

© UCLES 2017 Page 17 of 21

	F		G	
1	ephant Sanctuary			
3	Weekly wage	Monthly salary		
4	=IF(D4="W",VLOOKUP(E4, m1.7data.csv!\$A\$2:\$C\$20, 3,FALSE)/50,"")	=IF(D4="S",VLOOKUP(E4,m17c	4-1	
5	=IF(D5="W", VLOOKUP(E5, m1 7data.csv!\$A\$2:\$C\$20,3,FALSE)/50,"")	=F(D5="S",VLOOKUP(E5,m176	Weekly wage	
6	=IF(D6="W", VLOOKUP(E6, m1 7data.csvl\$A\$2:\$C\$20, 3,FALSE)/50,"")	=F(D6="S",VLOOKUP(E6,m17c	=IF() with commas/semi-colons	1
7	= F(D7="W",\LOOKUP(E7,m17data.csv \$A\$2:\$C\$20,3,FALSE)/50,"")	=IF(D7="S",VLOOKUP(E7,m17c	Cell reference D4	1
8	=F(D8="W", VLOOKUP(E8, m1 7data.csv!\$A\$ 2: \$C\$20, 3, FALSE)/50, "")	=IF(D8="S",VLOOKUP(E8,m17c	="W"	1
9	= F(D9="W",\LOOKUP(E9,m17data.csv \$A\$2:\$C\$20,3,FALSE)/50,"")	=IF(D9="S",VLOOKUP(E9,m170	,VLOOKUP (E4) used	1
10	=F(D10="W",VLOOKUP(E10,m17data.csvl\$A\$2;\$C\$20,3,FALSE)/50,"")	=IF(D10="S", VLOOKUP(E10, py	External file/sheet and abs range	1
-11	= F(D11="W",VLOOKUP(E11,m17data.csv \$A\$2;\$C\$20,3,FALSE)/50,"")	=F(D11="S",VLOOKUP(E	,3 & False or sorted data set	1
12	=IF(D12="W",VLOOKUP(E12,m17data.csv!\$A\$2:\$C\$20,3,FALSE)/50,"")	=F(D12="S",VLOOK	/50	1
13	= F(D13="W",VLOOKUP(E13,m17data.csv \$A\$2;\$C\$20,3,FALSE)/50,"")	= F(D13="S", V 2,m)	Else return blank cell	1
14	= F(D14="W",VLOOKUP(E14,m17data.csv!\$A\$2:\$C\$20,3,FALSE)/50,"")	= F(D14="5" JP(E14,m)	- Industrial of the state of th	
15	=F(D15="W",VLOOKUP(E15,m17data.csv!\$A\$2;\$C\$20,3,FALSE)/50,"")	=IF(D) COOKUP(E15,m)	17data.csv!\$A\$2:\$C\$20,3,FALSE)/12,***)	
16	=IF(D16="W",VLOOKUP(E16,m17data.csv!\$A\$2:\$C\$20,3,FALSE)/50,"")	=1"S", VLOOKUP(E16,m1	17data.csv!\$A\$2:\$C\$20,3,FALSE)/12,***)	
17	=F(D17="W",VLOOKUP(E17,m17data.csv!\$A\$2:\$C\$20,3,FALSE)/50,"")/		17data.csv!\$A\$2:\$C\$20,3,FALSE)/12,***)	
18	=F(D18="W",∨LOOKUP(E18,m17data.csvl\$A\$2;\$C\$20,3,FALSE)/50,7	=IF(D18="S", VLOOKUP(E18, m)	17data.csvl\$A\$2;\$C\$20,3,FALSE)/12,"")	
19	=IF(D19="W",VLOOKUP(E19,m17data.csv!\$A\$2:\$C\$20,3,FALSE)/50,"")	=F(D19="S", VLOOKUP(E19, m1	17data.csv!\$A\$2:\$C\$20,3,FALSE)/12,***)	
20	=F(D20="W",VLOOKUP(E20,m17data.csvl\$A\$2;\$C\$20,3,FALSE)/50,"")	=IF(D20="S", VLOOKUP(E20, m)	17data.csvl\$A\$2:\$C\$20,3,FALSE)/12,"")	
21	The state of the s	=IF(D21="S", VLOOKUP(E21, m)	17data.csvl\$A\$2;\$C\$20,3,FALSE)/12,"")	
22	Monthly salary	=IF(D22="S",VLOOKUP(E22,m)	17data.csvl\$A\$2;\$C\$20,3,FALSE)/12,"")	
23	=IF() with commas/semi-colons	=IF(D23="S",VLOOKUP(E23,m)	17data.csv!\$A\$2:\$C\$20,3,FALSE)/12,***)	
24	D4 ="S" 1	=IF(D24="S", VLOOKUP(E24, m)	17data.csvl\$A\$2;\$C\$20,3,FALSE)/12,"")	
25	,Correct lookup, abs range, 3, False to	=IF(D25="S",VLOOKUP(E25,m1	17data.csv!\$A\$2;\$C\$20,3,FALSE)/12,***)	
26	return annual salary 1	=IF(D26="S",VLOOKUP(E26,m3	17data.csv!\$A\$2:\$C\$20,3,FALSE)/12,***)	
27	/12 1	=IF(D27="S", VLOOKUP(E27, m1	17data.csv!\$A\$2:\$C\$20,3,FALSE)/12,***)	
28	Else return blank cell 1	=IF(D28="S", VLOOKUP(E28, m)	17data.csv!\$A\$2:\$C\$20,3,FALSE)/12,***)	
29	"")	=IF(D29="S", VLOOKUP(E29, m)	17data.csv!\$A\$2:\$C\$20,3,FALSE)/12,***)	
30	= F(D30="W",VLOOKUP(E30,m17data.csv!\$A\$2:\$C\$20,3,FALSE)/50,"")	=IF(D30="S", VLOOKUP(E30, m)	17data.csv!\$A\$2;\$C\$20,3,FALSE)/12,***)	
31	=F(D31="W",VLOOKUP(E31,m17data.csv!\$A\$2;\$C\$20,3,FALSE)/50,"")	=IF(D31="S", VLOOKUP(E31, m1	17data.csvl\$A\$2:\$C\$20,3,FALSE)/12,"")	

A Candidate, ZZ999, 9999

D:\CIE\0417\2017\2017_Mar_0417_31\worked\m17_ZZ999_9999.xlsx

© UCLES 2017 Page 18 of 21

Cambridge IGCSE – Mark Scheme **PUBLISHED**

	F	G
32	=IF(D32="W",VLOOKUP(E32,m17data.csv!\$A\$2:\$C\$20,3,FALSE)/50,"")	=IF(D32="S", VLOOKUP(E32,m17data.csv!\$A\$2:\$C\$20,3,FALSE)/12,"")
33	=IF(D33="W",VLOOKUP(E33,m17data.csv!\$A\$2:\$C\$20,3,FALSE)/50,"")	=IF(D33="S",VLOOKUP(E33,m17data.csv!\$A\$2:\$C\$20,3,FALSE)/12,"")
34	=IF(D34="W",∨LOOKUP(E34,m17data.csv!\$A\$2:\$C\$20,3,FALSE)/50,"")	=IF(D34="S", VLOOKUP(E34,m17data.csv!\$A\$2:\$C\$20,3,FALSE)/12,"")
35	=IF(D35="W",VLOOKUP(E35,m17data.csv!\$A\$2:\$C\$20,3,FALSE)/50,"")	=IF(D35="S",VLOOKUP(E35,m17data.csv!\$A\$2:\$C\$20,3,FALSE)/12,"")
36	=IF(D36="W",VLOOKUP(E36,m17data.csv!\$A\$2:\$C\$20,3,FALSE)/50,"")	=IF(D36="S",VLOOKUP(E36,m17data.csv!\$A\$2;\$C\$20,3,FALSE)/12,"")
37	=IF(D37="W",VLOOKUP(E37,m17data.csv!\$A\$2:\$C\$20,3,FALSE)/50,"")	= F(D37="S",VLOOKUP(E37,m17data.csv!\$A\$2;\$C\$20,3,FALSE)/12,"")
38	=IF(D38="W",VLOOKUP(E38,m17data.csv!\$A\$2:\$C\$20,3,FALSE)/50,"")	= F(D38="S",VLOOKUP(E38,m17data.csv!\$A\$2;\$C\$20,3,FALSE)/12,"")
39	=IF(D39="W",VLOOKUP(E39,m17data.csv!\$A\$2:\$C\$20,3,FALSE)/50,"")	= F(D39="S",\LOOKUP(E39,m17data.csv!\$A\$2;\$C\$20,3,FALSE)/12,"")
40	=IF(D40="W",VLOOKUP(E40,m17data.csv!\$A\$2:\$C\$20,3,FALSE)/50,"")	= F(D40="S",VLOOKUP(E40,m17data.csv!\$A\$2:\$C\$20,3,FALSE)/12,"")
41	=IF(D41="W",VLOOKUP(E41,m17data.csv!\$A\$2:\$C\$20,3,FALSE)/50,"")	= F(D41="S",VLOOKUP(E41,m17data.csv!\$A\$2:\$C\$20,3,FALSE)/12,"")
42	=IF(D42="W",VLOOKUP(E42,m17data.csv!\$A\$2:\$C\$20,3,FALSE)/50,"")	= F(D42="S",VLOOKUP(E42,m17data.csv!\$A\$2;\$C\$20,3,FALSE)/12,"")
43	=IF(D43="W",VLOOKUP(E43,m17data.csv!\$A\$2:\$C\$20,3,FALSE)/50,"")	= F(D43="S",\LOOKUP(E43,m17data.csv!\$A\$2:\$C\$20,3,FALSE)/12,"")
44	=IF(D44="W",VLOOKUP(E44,m17data.csv!\$A\$2:\$C\$20,3,FALSE)/50,"")	= F(D44="S",VLOOKUP(E44,m17data.csv!\$A\$2;\$C\$20,3,FALSE)/12,"")
45	=IF(D45="W",VLOOKUP(E45,m17data.csv!\$A\$2:\$C\$20,3,FALSE)/50,"")	= F(D45="S",\LOOKUP(E45,m17data.csv!\$A\$2:\$C\$20,3,FALSE)/12,"")
46	=IF(D46="W",VLOOKUP(E46,m17data.csv!\$A\$2:\$C\$20,3,FALSE)/50,"")	= F(D46="S",VLOOKUP(E46,m17data.csv!\$A\$2:\$C\$20,3,FALSE)/12,"")
47	=IF(D47="W",VLOOKUP(E47,m17data.csv!\$A\$2:\$C\$20,3,FALSE)/50,"")	= F(D47="S",VLOOKUP(E47,m17data.csv!\$A\$2:\$C\$20,3,FALSE)/12,"")
48	=IF(D48="W",VLOOKUP(E48,m17data.csv!\$A\$2:\$C\$20,3,FALSE)/50,"")	= F(D48="S", \LOOKUP(E48,m17data.csv!\$A\$2:\$C\$20,3,FALSE)/12,"")
49	=IF(D49="W",VLOOKUP(E49,m17data.csv!\$A\$2:\$C\$20,3,FALSE)/50,"")	= F(D49="S",\LOOKUP(E49,m17data.csv!\$A\$2:\$C\$20,3,FALSE)/12,"")
50	=IF(D50="W",VLOOKUP(E50,m17data.csv!\$A\$2:\$C\$20,3,FALSE)/50,"")	= F(D50="S",VLOOKUP(E50,m17data.csv!\$A\$2:\$C\$20,3,FALSE)/12,"")
51	=IF(D51="W",VLOOKUP(E51,m17data.csv!\$A\$2:\$C\$20,3,FALSE)/50,"")	= F(D51="S",\LOOKUP(E51,m17data.csv!\$A\$2:\$C\$20,3,FALSE)/12,"")
52	=IF(D52="W",VLOOKUP(E52,m17data.csv!\$A\$2:\$C\$20,3,FALSE)/50,"")	= F(D52="S",VLOOKUP(E52,m17data.csv!\$A\$2:\$C\$20,3,FALSE)/12,"")
53	=IF(D53="W",VLOOKUP(E53,m17data.csv!\$A\$2:\$C\$20,3,FALSE)/50,"")	= F(D53="S",\LOOKUP(E53,m17data.csv!\$A\$2:\$C\$20,3,FALSE)/12,"")
54	=IF(D54="W",VLOOKUP(E54,m17data.csv!\$A\$2:\$C\$20,3,FALSE)/50,"")	= F(D54="S",VLOOKUP(E54,m17data.csv!\$A\$2:\$C\$20,3,FALSE)/12,"")
55	=IF(D55="W",VLOOKUP(E55,m17data.csv!\$A\$2:\$C\$20,3,FALSE)/50,"")	=IF(D55="S", VLOOKUP(E55,m17data.csv!\$A\$2:\$C\$20,3,FALSE)/12,"")
56	=IF(D56="W",VLOOKUP(E56,m17data.csv!\$A\$2:\$C\$20,3,FALSE)/50,"")	=IF(D56="S",VLOOKUP(E56,m17data.csv!\$A\$2:\$C\$20,3,FALSE)/12,"")
57	=IF(D57="W",VLOOKUP(E57,m17data.csv!\$A\$2:\$C\$20,3,FALSE)/50,"")	=IF(D57="S",VLOOKUP(E57,m17data.csv!\$A\$2:\$C\$20,3,FALSE)/12,"")

Replication All 3 columns 1
Printout Landscape and fully visible 1

Footer Name and candidate details left aligned 1
Filename and file path right aligned 1

A Candidate, ZZ999, 9999

D:\CIE\0417\2017\2017_Mar_0417_31\worked\m17_ZZ999_9999.xlsx

© UCLES 2017 Page 19 of 21

	Go	a Elep	ohant	Sanctuar	у	
Payroll number	Forenam e	Surname	Pay type	Job code Weekly	wage Monthly	salary
GES0001	Javas	Sehgal	W	CR	₹341.57	
GES0002	Krishna	Mukherjee	W	TA	₹195.00	
GES0003	Drishti	Negi	W	AD	₹322.00	
GES0004	Bhevata	Vasa	W	SL	₹460.00	
GES0005	Amish	Khare	W	ज	₹402.00	
GES0006	Ashvin	Rampersad	W	AD	₹322.00	
GES0007	Веп	Sehgal	W	LT	₹207.54	
GES0008	Mithra	Saha	W	ज	₹402.00	
GES0009	Gokul	Dixit	W	SL	₹460.00	
GES0011	Hari	Mehta	W	AW	₹294.65	
GES0012	Brah ma putra	Bhat	W	AD	₹322.00	
GES0015	Hari	Parsa	W	AD	₹322.00	
GES0016	Shesha	Matthai	W	AW	₹294.65	
GES0017	.latin	Ganjoo	W	CR	₹341.57	
GES0018	Salim	Tandon	W	WT	₹25450	
GES0019	Bhag wand as	Malik	W	TS	₹190.00	
GES0020	Yash	Dayel	W	CR	₹341.57	
GES0021	Mandar	Verma	W	AD	₹322.00	
GES0024	Achir	Bhat tacha rya	W	AW	₹294.65	
GES0025	Shiva	Beniwal	W	PM	₹207.54	
GES0026	Drishti	Cher	W	SL	₹460.00	
GES0027	Kintan	Cher	W	AD	₹322.00	
GES0028	Indravadan	Goswami	W	AW	₹294.65	
GES0029	Zoher	Dewangan	W	WT	₹25450	
GES0030	Kala	Nair	W	Б	₹355.05	
GES0031	Aaral	Bhattacha rya	w	HD	₹635.00	
GES0032	Josha	Parsa	w	IC	₹19680	
GES0033	Amberley	Rajagopal	W	IA	₹19620	
GES0034	Chakra	Khare	W	AD	₹322.00	
GES0035	Aashish	Jain	W	Б	₹355.05	
GES0036	Tandu	Dora	W	AW	₹294.65	
GES0037	Viraj	Salvi	W	AD	₹322.00	
GES0039	Kintan	Cher	W	डा	₹402.00	
GES0040	lai	Dixit	W	डा	₹402.00	
GES0041	Kalima	Bail	s	MD		₹3,958.33
GES0042	Alagan	Ganaka	W	AD	₹322.00	
GES0043	Nihal	Chopra	W	WD	₹25450	
GES0044	Padm	Gand hi	W	AD	₹322.00	
GES0045	lmaran	Magar	W	TS	₹190.00	
GES0046	Anoushka	Mishra	W	SL	₹460.00	
GES0047	Ina	Bhat	s	V5		₹3,434.79
GES0048	Ashvin	Mukherjee	W	AD	₹322,00	
GES0049	shanvi	Banerjee	W	SL	₹460.00	
GES0050	Ekadanta	Goswami	w	WD	₹25450	
GES0051	Malajit	Arora	w	SL	₹460.00	
GES005 2	Sahan	Bhavsair	w	PM	₹207.54	
GES0053	Palash	Jha	W	AD	₹322.00	
GES0054	Yash	Dwivedi	w	WD	₹25450	
GES0055	Utlarsh	Bail	w	AD	₹322.00	
GES0056	Zohar	Parikh	w	PR	₹20354	
GES0057	Shudra	Vaidya	w	Б	₹355.05	
GES0058	Jeevan	Agarwal	w	গ	₹402.00	
GES0059	James	Sehgal	s	IM		₹2,114.75
GES0060	Gokul	Seth	w	TS	₹190.00	,

A Candidate, 22999, 9999

//2017\2017_Mar_0417_31\worked\m17_22999_9999 xlsx

Values Columns F and G in rupees to 2dp Single page wide and fully visible

1 1

© UCLES 2017 Page 20 of 21

Goa Elephant Sanctuary Forename Job code Payroll numb er Pay type GES0045 TS ₹190.00 Imaran Magar W GES0019 Bhagwandas W TS ₹190.00 Malik GES0002 W ₹195.00 Krishna Mukherjee TΑ GES0032 W IC ₹19680 Jos ha Parsa GES0033 W ₹19680 Amberley Rajagopal ΙA GES0060 TS ₹190.00 Gokul Seth W Extract less than 200 rupees a week 1 Sorted ascending on Surname 1

© UCLES 2017 Page 21 of 21